PMEX UPDATE





The scrip is trading above its 200DMA. The RSI resides at 73.

Walte.	GOLD			SELL	LL		
1.06 869.9	GOLD	RISK	Entry	Stoploss	Take Profit		
	1,933.45	-0.09%	1940 - 1937	1,948.2	1931 - 1928		

Gold is at an uncertain level from where it could could be headed in any direction. The RSI resides at 41.

DREDIT	PLATINUM 🦲		SELL			
PLATINUM	PLATIN	RISK	Entry	Stoploss	Take Profit	
000000	909.0	-0.58%	915 - 913	917.23	900 - 895.5	

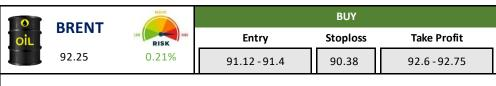
The scrip is trading below its 200DMA. The RSI resides at 48. Death cross is showing on 4H.

	COPPER	MERICA	SELL				
		RISK	Entry	Stoploss	Take Profit		
	3.78	-0.28%	3.7985 - 3.7961	3.83	3.771 - 3.76		


The scrip is trading below its 200DMA. The RSI resides at 49.

	DOW	MINUN		SELL			
	DOW	RISK	Entry	Stoploss	Take Profit		
-	34,964	-0.15%	35094 - 35040	35,240	34900 - 34850		
Dow is at an uncertain level from where it could could be headed in any direction. The RSI resides at							


Dow is at an uncertain level from where it could could be headed in any direction. The RSI resides at 52.



The scrip is trading above its 200DMA. The RSI resides at 69



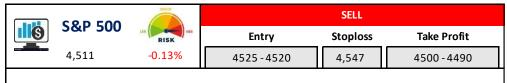
The scrip is trading above its 50DMA. The RSI resides at 56.



The scrip is trading below its 50DMA. The RSI resides at 31.

	COTTON	MIRITA	SELL					
(%)	COTTON	RISK	Entry	Stoploss	Take Profit			
4	87.52	-0.88%	87.79 - 87.61	88.14	86.63 - 85.59			
The coving is two dings halow its 200DNA. The DCL resides at 40								

The scrip is trading below its 200DMA. The RSI resides at 40.



The scrip is trading above its 200DMA. The RSI resides at 37.

Abbasi and Company (Private) Limited

PMEX UPDATE



NACDAO /	a a a a a a a a a a a a a a a a a a a	SELL					
NASDAQ	RISK	Entry	Stoploss	Take Profit			
15,487 -0 .	.09%	15570 - 15540	15,670	15450 - 15410			
The scrip is trading above its 200DMA. The RSI resides at 53.							

	USD-JPY	HILLS		BUY				
	ו אנ-ענט	RISK	Entry	Stoploss	Take Profit			
	147.38	0.20%	146.65 - 146.95	146.18	147.7 - 147.8			
The scrip is trading above its 50DMA. The RSI resides at 57.								

FUD LICE	MESTON							
EUR-USD	RISK	Entry	Stoploss	Take Profit				
1.0747	-0.04%	1.0777 - 1.0757	1.0805	1.073 - 1.0722				
The scrip is trading above its 50DMA. The RSI resides at 54.								

	CPD LICD	MERICO	SELL				
	GBP-USD	RISK	Entry	Stoploss	Take Profit		
	1.2489	0.04%	1.255 - 1.2538	1.2587	1.2472 - 1.246		
The scrip is trading below its 50DMA. The RSI resides at 44.							

Major Headlines

Oil prices jump 2% to near 10-month high as OPEC predicts U.S. stocks fall after Oracle disappointed; inflation data in view tight supplies

Tuesday on a tighter supply outlook and OPEC optimism over the resilience of energy demand in major economies. Brent futures rose \$1.69, or 1.9%, to \$92.33 a barrel by 1:24 p.m. EDT (1724 GMT), while U.S. West Texas Intermediate (WTI) crude rose \$1.99, or 2.3%, to \$89.28. see more...

Gold down on technical selling ahead of U.S. CPI

Gold prices are moderately down and hit a three-week low in midday U.S. trading Tuesday. Chart-based selling was featured amid bearish technicals. Metals traders are anxiously awaiting a U.S. inflation report on Wednesday morning. December gold was last down \$9.90 at \$1,937.50 see more...

U.S. stocks are falling early Tuesday after Oracle's outlook Oil prices jumped about 2% to a near 10-month high on disappointed investors. Next up is August's inflation reading, a report due out Wednesday that could be a factor in the Federal Reserve's decision about interest rates later this month. At 11:15 ET (15:15 GMT), the Dow Jones Industrial Average fell 29 points or 0.1%, while the S&P 500 fell 0.5%, and the NASDAQ Composite fell 0.8%. see more...

USD/JPY rebounds despite BoJ's hawkish remarks, eyes on US market data

removal of negative see more...

EUR/USD: Further depreciation towards 1.05 is possible – SocGen

The record of past ECB meetings when new staff forecasts are published is mixed for EUR/USD with gains and losses evenly split. There is a stronger bias for gains in EUR/JPY and EUR/GBP. A 25 bps increase instead of a pause this Thursday would surprise investors considering current pricing but would probably not turn the tide for EUR/USD see more...

Pound Sterling turns vulnerable after disappointing labor

The Pound Sterling (GBP) fails to defend its crucial support at The Greenback (USD) stages a comeback against the Japanese 1.2500 after the release of a vulnerable labor market report Yen (JPY) following hawkish remarks by the Bank of Japan (BoJ) for July. The GBP/USD pair remains under pressure on signs of Governor Kazuo Ueda over the weekend, as he spoke on the increasing unemployment but persistent wage growth. Bank of England (BoE) policymakers see more...

Abbasiand Company (Private) Limited

^{*} The risk meter is the graphical representation of the probability of the success of the trading signal.

ECONOMIC CALENDAR



Event	Dates	Time	Currency	Importance	Actual	Forecast	Previous
GDP (MoM) (Jul)	13-Sep-23	11:00 AM	GBP	High Volatility		-0.20%	0.50%
Core CPI (MoM) (Aug)	13-Sep-23	5:30 PM	USD	High Volatility		0.20%	0.20%
CPI (MoM) (Aug)	13-Sep-23	5:30 PM	USD	High Volatility		0.60%	0.20%
CPI (YoY) (Aug)	13-Sep-23	5:30 PM	USD	High Volatility		3.60%	3.20%
Crude Oil Inventories	13-Sep-23	7:30 PM	USD	High Volatility			-6.307M
Deposit Facility Rate (Sep)	14-Sep-23	5:15 PM	EUR	High Volatility		3.75%	3.75%
ECB Interest Rate Decision (Sep)	14-Sep-23	5:15 PM	EUR	High Volatility		4.25%	4.25%
Core Retail Sales (MoM) (Aug)	14-Sep-23	5:30 PM	USD	High Volatility		0.40%	1.00%
Initial Jobless Claims	14-Sep-23	5:30 PM	USD	High Volatility		226K	216K
PPI (MoM) (Aug)	14-Sep-23	5:30 PM	USD	High Volatility		0.40%	0.30%
Retail Sales (MoM) (Aug)	14-Sep-23	5:30 PM	USD	High Volatility		0.20%	0.70%
ECB Press Conference	14-Sep-23	5:45 PM	EUR	High Volatility			

Source: Investing.com

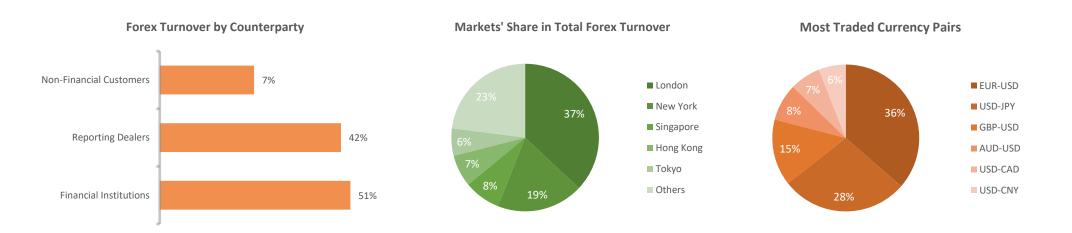
Abbasiand Company (Private) Limited

FOREX MARKETS' STATISTICS





Note: This chart shows the normal forex trading times of all the major forex trading centers across the globe in Pakistan Standard Time.



Sources: ACPL Research, Forexmarkethours, Dailyfx, Ig

Abbasiand Company (Private) Limited

DISCLAIMER

This report has been prepared by Abbasi and Company (Private) Limited and is provided for information purposes only. Abbasi and Company (Private) Limited (ACPL) is engaged in brokerage business of commodities futures in Pakistan and to provide the trading/ execution facility on Pakistan Mercantile Exchange (PMEX). There is risk of loss in trading in derivatives (futures). The author, directors and other employees of Abbasi and Company (Private) Limited and its affiliates cannot be held responsible for any loss in trading. Futures; futures on margin carries a high level of risk and may not be suitable for all investors. The high degree of leverage can work against the investor/ traders. Before deciding to invest in Commodity derivatives, you should carefully consider your investment objectives, level of experience, and risk appetite. The possibility exists that you could sustain a loss of some or all of your initial investment and therefore you should not invest money that you cannot afford to lose. You should be aware of all the risks associated with futures trading in commodities and other financial products. We take no responsibility for any loss made in investment on any instruments through us. In any event Abbasi and Company (Private) Limited, its affiliates, agents will not be liable to anyone for any loss made or action taken for investment/ trading. Abbasi and Company (Private) Limited, its affiliates, directors and employees cannot be held responsible for any loss in trading due to any problem in connectivity; failure of system; technical problem in the software or any other reason whatever.

All the reports/ recommendations/ trading calls/ opinions are advisory in nature and contains the opinions of the author, which are not to be construed as investment advices. The author, directors and other employees of Abbasi and Company (Private) Limited and its affiliates cannot be held responsible for the accuracy of the information presented herein or for the results of the positions taken based on the opinion

Derivatives trading involve substantial risk. The valuation of the underlying may fluctuate, and as a result, clients may lose their entire original investment. In no event should the content of this research report be construed as an express or an implied promise, guarantee or implication by, or from, Abbasi and Company (Private) Limited that you will profit or that losses can, or will be, limited in any manner whatsoever. Past results are no indication of future performance. The information provided in this report is intended solely for informative purposes and is obtained from sources believed to be reliable. Information is in no way guaranteed. No guarantee of any kind is implied or possible where projections of future conditions are attempted. Investments in securities market are subject to market risks, read all the related documents carefully before investing.

All rights reserved by Abbasi and Company (Private) Limited. This report or any portion hereof may not be reproduced, distributed, or published by any person for any purpose whatsoever. Nor can it be sent to a third party without prior consent of Abbasi and Company (Private) Limited. Action could be taken for unauthorized reproduction, distribution, or publication.

The research analyst, primarily involved in the preparation of this report, certifies that (1) the views expressed in this report accurately reflect his/her personal views about the subject commodity/index /currency pair and (2) no part of his/her compensation was, is or will be directly or indirectly related to the specific recommendations or views expressed in this report.

DISCLOSURE

Following exchange rates are used to convert investment and profit values:

- USD/PKR: 299.89
- JPY/PKR: 2.04

To arrive at our Target Price, Abbasi & Company (Private) Limited uses following methods:

- Technical Analysis
- Fundamental Analysis

Furthermore, profit and returns are inclusive of all expenses including PMEX Fee, ACPL Fee & Sales Tax

RESEARCH DISSEMINATION POLICY

Abbasi & Company (Private) Limited endeavors to make all reasonable efforts to disseminate research to all eligible clients in a timely manner through either physical or electronic distribution such as email, fax mail etc. Nevertheless, all clients may not receive the material at the same time.

PREPARED BY

Haroon Abdul Razzaq Phone: (+92) 42 38302028 Ext: 116

Email: haroon@abbasiandcompany.com

RESEARCH DEPARTMENT

6 - Shadman, Lahore Phone: (+92) 42 38302028; Ext: 116, 117 Email: research@abbasiandcompany.com web: www.abbasiandcompany.com

HEAD OFFICE

6 - Shadman, Lahore Phone: (+92) 42 38302028 Email: support@abbasiandcompany.com

web: www.abbasiandcompany.com